Cambridge International AS & A Level

CANDIDATE NAME					
CENTRE NUMBER			CANDIDATE NUMBER		

PHYSICS 9702/34

Paper 3 Advanced Practical Skills 2

May/June 2021

2 hours

You must answer on the question paper.

You will need: The materials and apparatus listed in the confidential instructions

INSTRUCTIONS

- Answer all questions.
- Use a black or dark blue pen. You may use an HB pencil for any diagrams or graphs.
- Write your name, centre number and candidate number in the boxes at the top of the page.
- Write your answer to each question in the space provided.
- Do not use an erasable pen or correction fluid.
- Do not write on any bar codes.
- You will be allowed to work with the apparatus for a maximum of 1 hour for each question.
- You should record all your observations in the spaces provided in the question paper as soon as these observations are made.
- You may use a calculator.
- You should show all your working and use appropriate units.

INFORMATION

- The total mark for this paper is 40.
- The number of marks for each question or part question is shown in brackets [].

For Examiner's Use					
1					
2					
Total					

This document has 12 pages.

You may not need to use all of the materials provided.

- 1 In this experiment, you will investigate the oscillations of a chain.
 - (a) (i) Assemble the apparatus as shown in Fig. 1.1 with each nail held securely in a boss and at the same height above the bench. Position the stands so that the distance between the nails is approximately 60 cm.

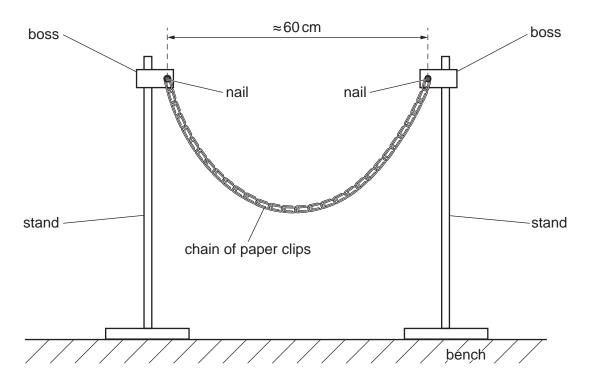


Fig. 1.1

Rest one of the metre rules on the nails, as shown in Fig. 1.2.

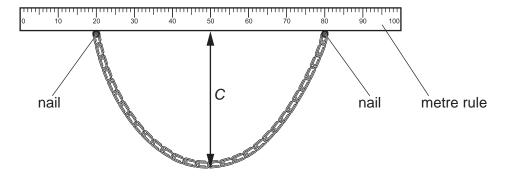


Fig. 1.2

 The vertical distance between the horizontal metre rule and the lowest part of the chain is C.

Using the other metre rule, measure and record *C*.

$$C = \dots$$
 cm [1]

(ii)	•	Push the bottom of the chain a short distance away from you. Release it so that it
		swings towards and away from you.

•	Take measuremen	ts to deteri	mine the pe	eriod T of th	nese oscillations

Τ_	[2]
/ =	 14

(b) Repeat **(a)** with different distances between the stands until you have six sets of values of *C* and *T*.

All values of C must be greater than 15 cm.

Record your results in a table. Include values of $\frac{1}{T}$ and $\frac{1}{\sqrt{C}}$ in your table.


[9]

- (c) (i) Plot a graph of $\frac{1}{T}$ on the *y*-axis against $\frac{1}{\sqrt{C}}$ on the *x*-axis. [3]
 - (ii) Draw the straight line of best fit. [1]
 - (iii) Determine the gradient and y-intercept of this line.

gradient =

y-intercept =

[2]



6

(d) It is suggested that the quantities T and C are related by the equation

$$\frac{1}{T} = \frac{a}{\sqrt{C}} + b$$

where a and b are constants.

Use your answers in (c)(iii) to determine the values of a and b. Give appropriate units.

a =	 	
b=	 	
		[2

[Total: 20]

You may not need to use all of the materials provided.

- 2 In this experiment, you will investigate the deformation of a foam ring.
 - (a) (i) Assemble the apparatus as shown in Fig. 2.1. The wooden rod should pivot freely on the nail.

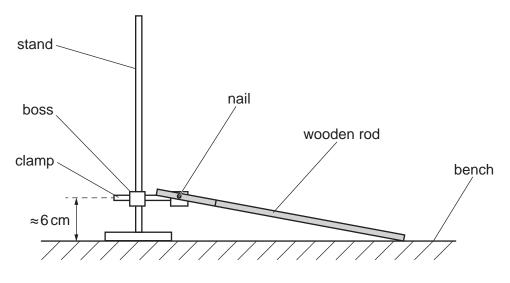


Fig. 2.1

- Take the larger of the two foam rings.
- Using the metre rule, measure and record the inner diameter D_1 and the outer diameter D_2 , as shown in Fig. 2.2.

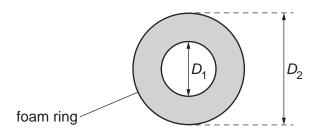


Fig. 2.2

$$D_1 = \dots mm$$

$$D_2$$
 = mm [2]

(ii) Estimate the percentage uncertainty in your value of D_2 . Show your working.

(b) • Position the ring under the line on the rod and centrally on the wooden block, as shown in Fig. 2.3.

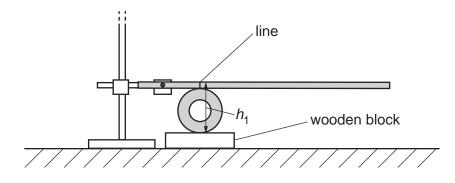


Fig. 2.3

- Adjust the height of the boss so that the rod is horizontal.
- The vertical distance, next to the ring, of the top of the rod above the block is h_1 , as shown in Fig. 2.3.

Using the calipers, measure and record h_1 .

$$h_{\lambda} = \dots mr$$

Place the slotted mass at the end of the rod, as shown in Fig. 2.4.

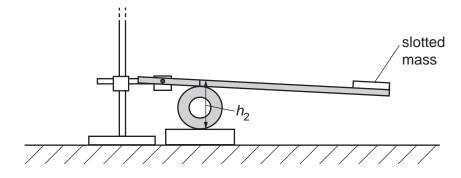


Fig. 2.4

•	The vertical distance, next to the ring, of the top of the rod above the block is now h_2 , as
	shown in Fig. 2.4.

Measure and record h_2 .

$h_2 =$	 mm

• Calculate *y* where $y = h_1 - h_2$.

(c) (i) The distance between the nail and the line is A and the distance between the nail and the centre of the slotted mass is B, as shown in Fig. 2.5.

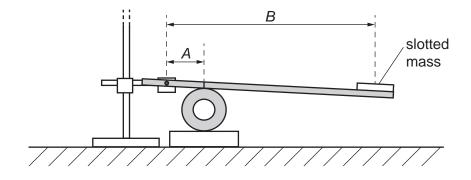


Fig. 2.5

Measure and record A and B.

(ii) Calculate the additional force F on the ring using

$$F = \frac{mgB}{A}$$

where $g = 9.81 \,\mathrm{N\,kg^{-1}}$ and $m = 0.100 \,\mathrm{kg}$.

(iii) Justify the number of significant figures you have given for your value of F.

(d)	•	Take the	smaller	of the	two	foam	rings
-------------	---	----------	---------	--------	-----	------	-------

•	Using the	metre	rule,	measure	and	record	the	inner	diameter	D_1	and	the	oute
	diameter D)								•			

$D_1 =$		mm
---------	--	----

$$D_2 = \dots mm$$

• Repeat (b) using the smaller ring.

$$h_1 =$$
 mm

$$h_2 =$$
 mm

(e)	It is suggested	that the	relationship	between	D_4 , D_2 .	Fand	νi
(~)	it io oaggeotea	tilat tilo	rolationionip	DOLWOON	$\nu_1, \nu_2,$, and	y '

$$\frac{(D_2^2 - D_1^2)}{D_2^3} = \frac{kF}{y}$$

where k is a constant.

(i)	Usina	vour	data.	calculate	two	values	of	k.
١	•,	001119	y ca:	autu,	daidaidto	.,,	valacc	0.	٠

first value of $k = \dots$	
second value of $k = \dots$	
	[1]

(ii) Explain whether your results support the suggested relationship.

[1]

(f)	(i)	Describe four sources of uncertainty or limitations of the procedure for this experiment.				
		1				
		2				
		3				
		4				
			 [4]			
	(ii)	Describe four improvements that could be made to this experiment. You may suggethe use of other apparatus or different procedures.	jest			
		1				
		2				
		3				
		4				
			 [4]			

[Total: 20]

Permission to reproduce items where third-party owned material protected by copyright is included has been sought and cleared where possible. Every reasonable effort has been made by the publisher (UCLES) to trace copyright holders, but if any items requiring clearance have unwittingly been included, the publisher will be pleased to make amends at the earliest possible opportunity.

To avoid the issue of disclosure of answer-related information to candidates, all copyright acknowledgements are reproduced online in the Cambridge Assessment International Education Copyright Acknowledgements Booklet. This is produced for each series of examinations and is freely available to download at www.cambridgeinternational.org after the live examination series.

Cambridge Assessment International Education is part of the Cambridge Assessment Group. Cambridge Assessment is the brand name of the University of Cambridge Local Examinations Syndicate (UCLES), which itself is a department of the University of Cambridge.